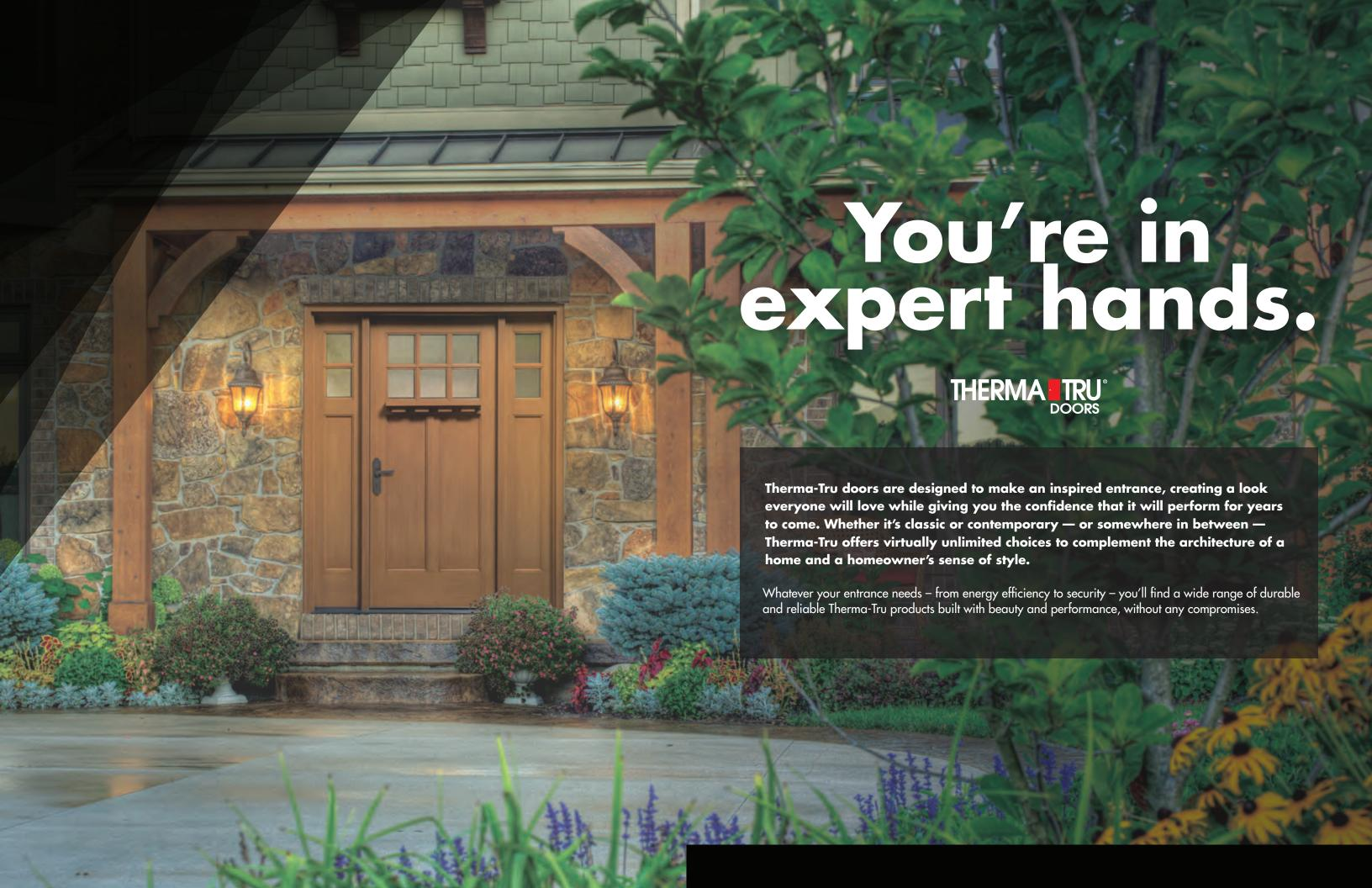




Premium Entryways

Classic-Craft®





Architecturally correct for true classic beauty

Proportions modeled after classic architectural principles create a premium entryway.



Classic-Craft®



Typical fiberglass

Premium - right down to the edge



Classic-Craft® A solid hardwood square edge delivers a genuine wood appearance.



Typical fiberglass The bullnose profile, typical of other fiberglass doors, detracts from the authentic wood look.



The look of real wood

Thanks to Therma-Tru's AccuGrain technology, these realistic wood grains are virtually indistinguishable from high-grade wood doors.



Crisp, handcrafted elegance

Enjoy details that define a custom door, with deeper embossments than found in standard fiberglass doors.

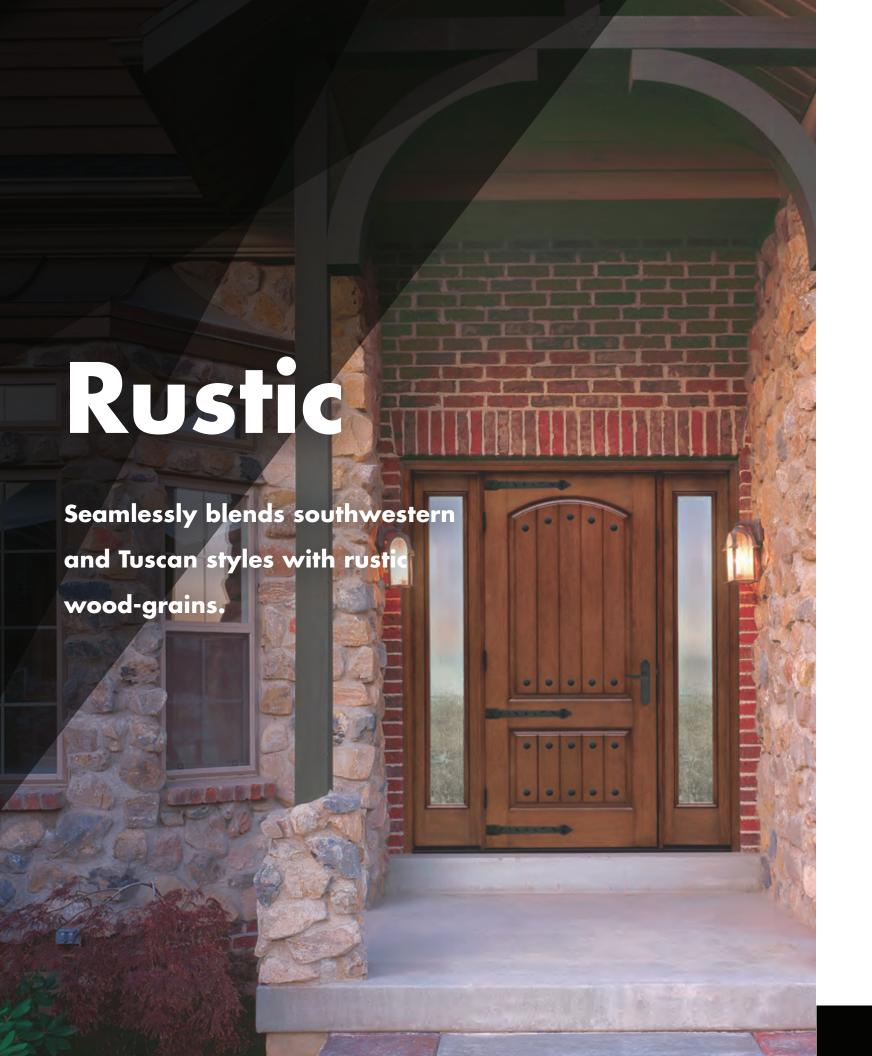






The simple vertical lines and Shaker style recessed panels of Classic-Craft®
American premium fiberglass entryways creates a timeless look that is perfect for Craftsmaninspired Cottage and Bungalow-style homes.







THERMA TRU®

Designed to complement
American Southwest and
European-inspired home
styles, Classic-Craft®
Rustic premium fiberglass
entryways feature casually
elegant wood-graining
that can be coordinated
with decorative glass
and accessories to create
enchanting entrances.

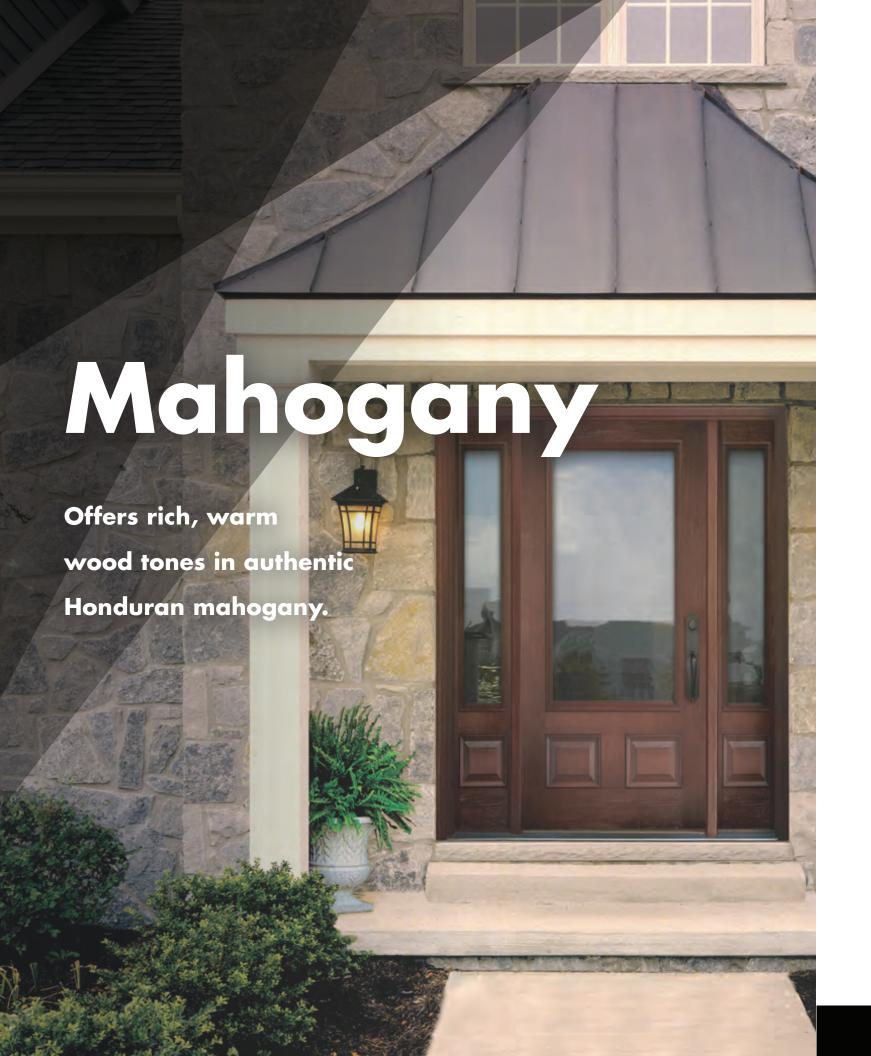




Glass










THERMA TRU® DOORS

Especially suited for
European, Victorian
and Colonial home
styles, Classic-Craft®
Mahogany premium
fiberglass entryways are
a sophisticated, elegant
option for homeowners
looking to make a
statement by creating
dramatic, grand entrances.









With warm wood-graining, Classic-Craft® Oak premium fiberglass entryways are designed as the perfect complement to homes with traditional styling.











The first premium smooth, paintable fiberglass door to carry the Therma-Tru brand name, Classic-Craft® Canvas is designed for homeowners seeking the aesthetics of a sleek, modern entryway that can be adapted to suit multiple styles.





3'0" x 8'0" 3'0" x 6'8" 3'0" x 6'8" 3'0" x 6'8"





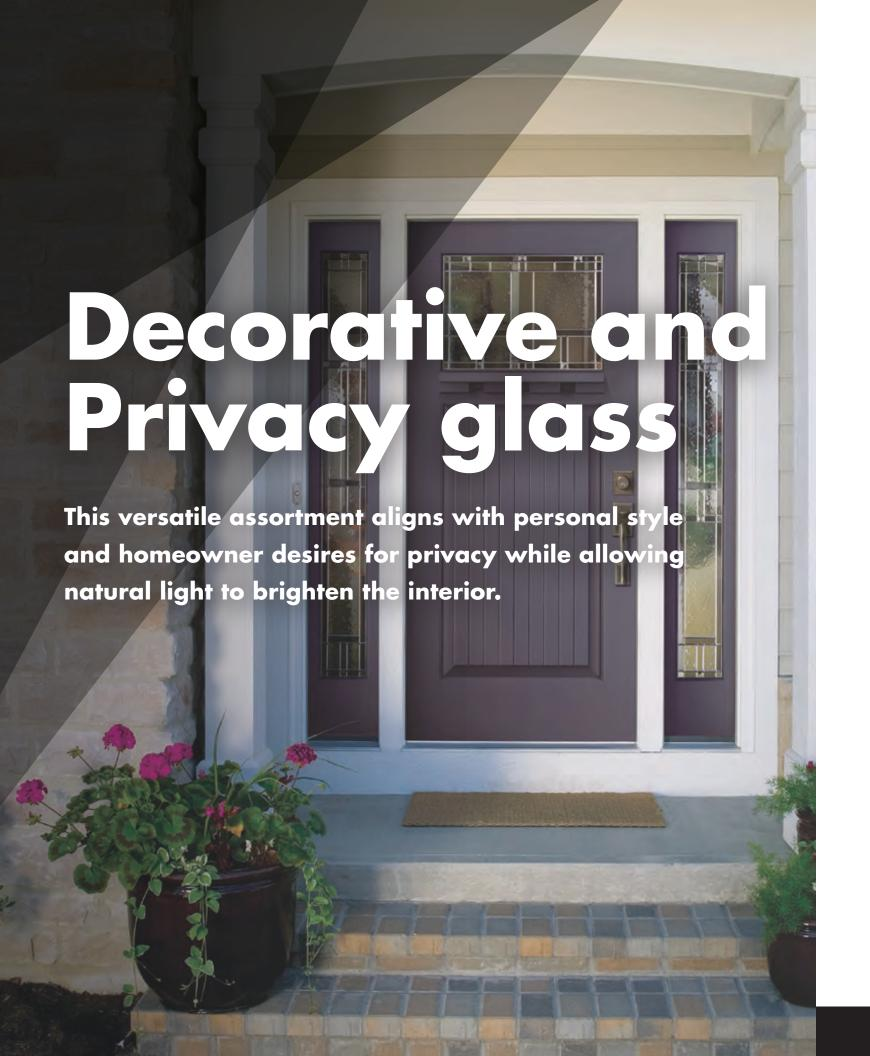







Canvas



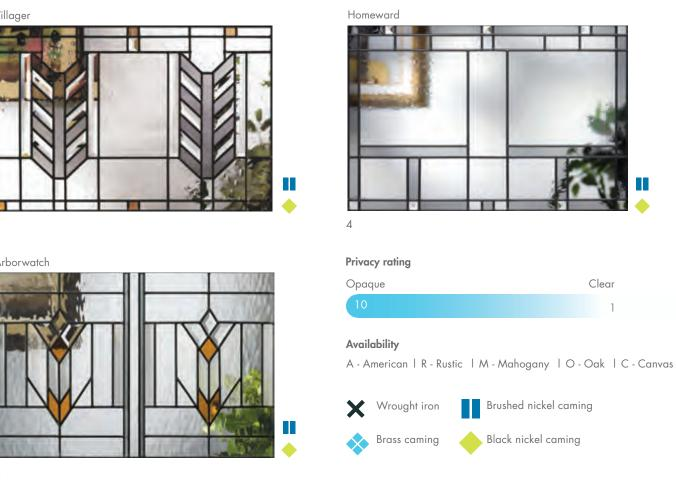


Glass style


Privacy & Clear glass - doors & sidelites




American flush-glazed door glass



6









Availability

A - American | R - Rustic | M - Mahogany | O - Oak | C - Canvas



8

RMC



Door frame, clad, and brickmould

Door frame and brickmould

Wood frames provide the greatest design flexibility with a one-piece custom jamb allowance up to 10". Composite frames available in 4 $\frac{1}{2}$ " and 6 ½" jamb sizes.





Aluminum brickmould and door frame clad



Vinyl brickmould and door frame clad



Door sill



Inswing composite adjustable sill featured. Outswing option available.



Satin nickel



Adjustable strikeplate and hinges



Ball-bearing







nickel



bronze

Springloaded (selfclosing)

Grip style

Lever style

Available finishes

Black

nickel

Brushed





Entryway handlesets



Multi-point locking system

Grip style







Venting sidelite





Clavos and strap hinges
























Dentil shelves

Complete the look with a dentil shelf for a true Craftsman appeal









A complete door system

A complete door system is more than just beautiful doors and glass – it includes all the components needed to assemble it. We manufacture or specify every aspect of a complete door system. The Therma-Tru genuine components shown here are our standard Classic-Craft® options for long-lasting durability.



Composite adjustable sills*

Resist rotting and insects, and adjust to help maintain a tight seal over time.



Multi-point locking system

Increased engagement at three critical points from top to bottom for enhanced stability and security. Recommended for double door configurations.



Dual-bulb / dual-fin bottom sweeps*

Help maintain tight contact with adjustable sill caps and create added barriers against moisture.



Ball-bearing hinges

Protect each hinge-pivot, or knuckle offering added support and stability to your Classic-Craft® door.



Corner seal pads*

Create an air pocket that helps prevent a vacuum from wicking moisture up the weatherstrip.



Rot resistant frame components

Complete your door system with smooth and wood-grain composite or wood jamb, brickmould, mullions and aluminum clad options manufactured and tested to our climate.



Medium reach weatherstrip

Compresses when the door is closed and springs back when it is open for long-lasting sealing power.

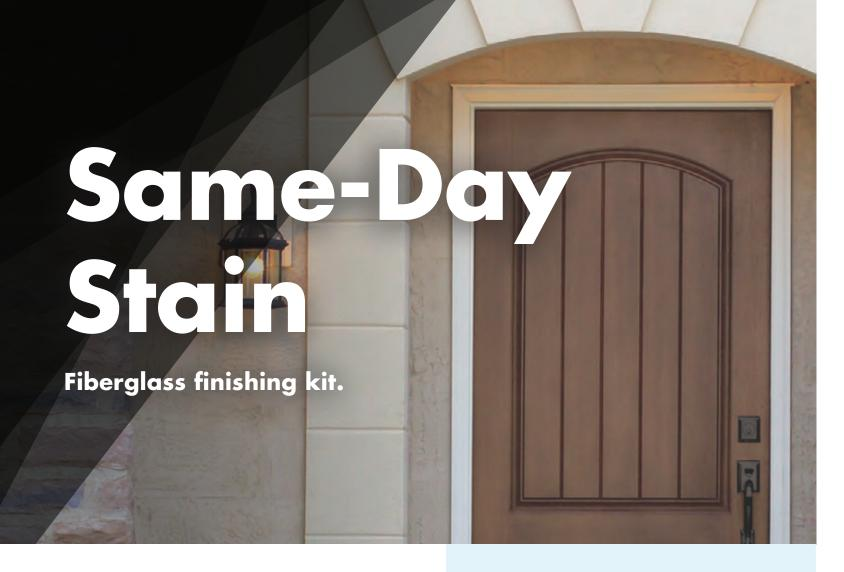




Therma-Tru entryways by Durabuilt Windows & Doors meet current North American Fenestration Standard (NAFS) requirements.

Ask your Sales Consultant for product performance information.

 $^{^{\}star}$ Inswing configuration and components featured. Outswing option available



Create the authentic look of real wood in just a few simple steps

Developed exclusively for Therma-Tru fiberglass, the Same-Day Stain is the ideal finishing system for Classic-Craft and Fiber-Classic Entryways. It comes in in seven stain options that allow you to achieve the perfect look for your new entryway.

It's easy to achieve professional-looking results with this easy-to-use, quick-drying formula that's specially created for Therma-Tru fiberglass doors. The kit conveniently contains everything needed to stain a Therma-Tru fiberglass double door system or a single door with two sidelites.

Colourfast stain resists fading, bleaching and yellowing and creates a beautiful, natural finish. Finish colours can be applied in a variety of shades to complement multiple different home styles.

Step 1: Clean door



Step 2: Apply stain



Step 3: Seal with top coat



Stain

American



Mahogany



Rustic



Oak





Thank you for taking the time to explore Durabuilt.

Our approach to windows is simple. We believe in innovation, operational excellence, and creating consumer connections. We understand that a home is more than just walls and windows; it's a place where memories are made, children grow, and worlds are shaped. That's why whether it's a renovation project or you're building a new home, we are committed to creating and providing the best solutions for you.

all about you.